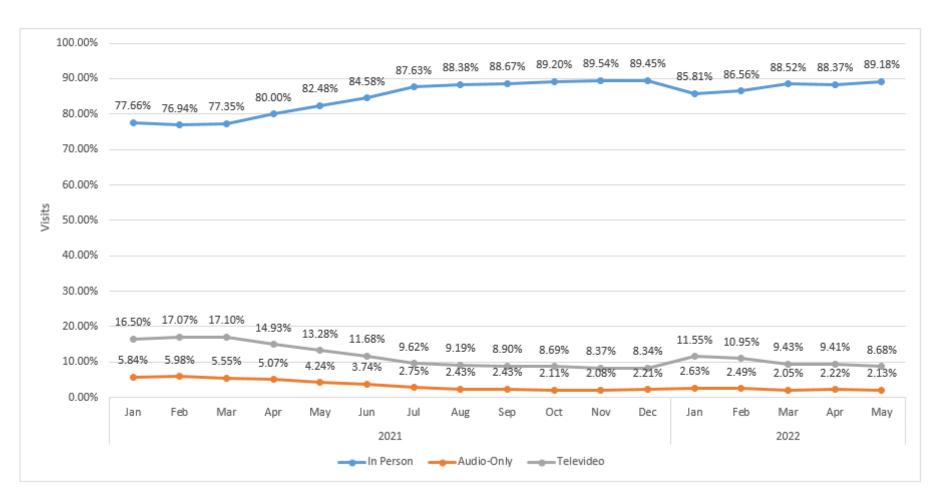
# UVM Health Network Audio-Only Visits 2021-2022

Digital Health Services



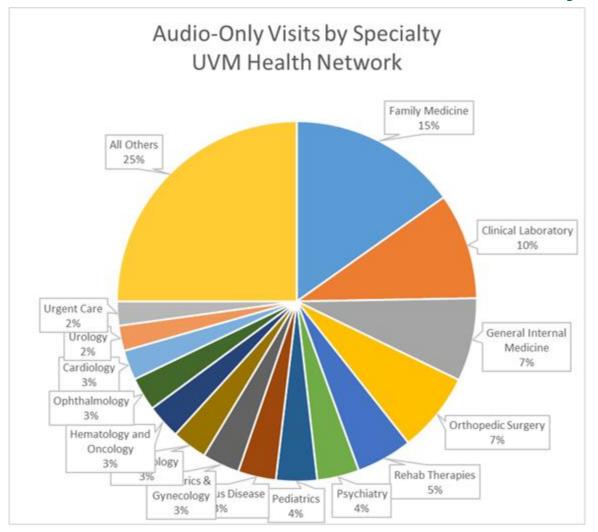
### **UVM Health Network Visits**

#### **Telehealth Completed Visit Volume**





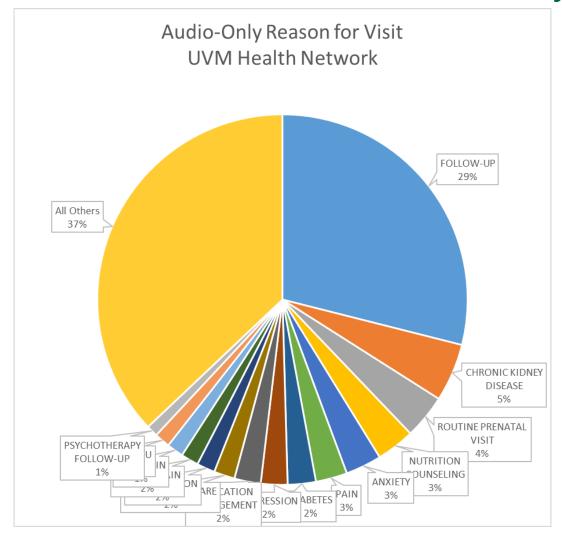
## UVM Health Network Audio-Only Visits by Specialty



Specialty	Visits
Family Medicine	15%
Clinical Laboratory	10%
General Internal Medicine	7%
Orthopedic Surgery	7%
Rehab Therapies	5%
Psychiatry	4%
Pediatrics	4%
Infectious Disease	3%
Obstetrics & Gynecology	3%
Dermatology	3%
Hematology and Oncology	3%
Ophthalmology	3%
Cardiology	3%
Urology	2%
Urgent Care	2%
All Others	25%



### UVM Health Network Audio-Only Reason for Visit



Reason for Visit	Visits
FOLLOW-UP	29%
CHRONIC KIDNEY DISEASE	5%
ROUTINE PRENATAL VISIT	4%
NUTRITION COUNSELING	3%
ANXIETY	3%
PAIN	3%
DIABETES	2%
DEPRESSION	2%
MEDICATION MANAGEMENT	2%
POST-PARTUM CARE	2%
HYPERTENSION	2%
CHRONIC PAIN	2%
BACK PAIN	1%
POST-OP F/U	1%
PSYCHOTHERAPY FOLLOW-UP	1%
All Others	37%

